FREE RESIDENT GUIDE

Pierre, Mitchell & Huron SOUTH DAKOTA



At Fort Randall Casino & Hotel everyday seems like a Saturday. That's Because btesides world-class casino action, you can try your luck on the links at the nearby Randall Hills Country Club, or wet a line in search of legendary Missouri River fishing action.

Located in the heart of the Missouri River Valley amid the picturesque prairies of southeast South Dakota.

Open 24 Hours Featuring:

Slots - Bingo
Blackjack - Poker
Hotel - Gift Shop
Lucky's Lounge
Live Entertainment
4 Directions Restaurant
Travel Plaza

Book your room by VISA/MasterCard 1-800-362-6333

For more information call us at (605) 487-7871

or visit online at www.fortrandall.com

Fort Randall Casino & Hotel is located 10 miles west of

Wagner, SD or 3 miles east of Fort Randall Dam on Hwy. 46

Fort Randall Casino & Hotel is owned & operated by the Yankton Sioux Tribe.

www.bigjimrocks.com

Rockin' the James River Valley

KJRV - 93.3 Classic Rock



93.3 CLASSIC ROCK

Listen to S & M in the Morning
with Shawn Martin & Matt Watson • M-F • 7am - 9am

The Hard Stuff with Mike & Shawn • Saturdays 11pm

Blues in the Heartland with Mike Lyon Sundays at 5 pm

www.bigjimrocks.com



YOUR ONE STOP SHOP FOR ALL YOUR AUTOMOTIVE NEEDS





Bonded And Insured



605-996-1042 1-800-371-1042



1510 S. Burr St. • Mitchell, SD 57301 www.larrysservice.mechanicnet.com

Table of Contents

2-3	Local Area Events
4	Preferred Merchants & Services
5	Pierre Residential Services
6	Mitchell Residential Services
7	Huron Residential Services
8	History of Pierre, South Dakota
9	History of Mitchell, South Dakota
10	History of Huron, South Dakota
11	Local Area Attractions
13	Pierre Parks & Recreation
14	Mitchell Parks & Recreation
15	Huron Parks & Recreation
16-17	Hunting & Fishing License Agents
18	South Dakota Hunting Seasons
26-28	Bicycle Trails
31	Snowmobile Trails

This free publication is made possible by the advertisers and other local agencies and may not be reproduced. Please support the local advertisers in this publication. Comments and/or suggestions may be directed to: info@lincolnmarketing.us

View this publication online at: www.lincolnmarketing.us

Scan the QR code to find area maps and residential guide books for your local area.







Local Area Events

JANUARY

Winter Crazy Days | Mitchell
New Year's Eve Dart Tournament | Huron
Elks Pancake Feed | Huron
Polar Plunge | Huron
Crazy Days | Huron
Dakota Oyate Challenge | Huron
Diamonds & Denim Gala | Huron
Performance Radio Bridal Show | Huron

FEBRUARY

Center for Independence Banquet | Huron WAPA Regional Science Bowl | Huron Winter Wonderland | Huron Indoor Fishing Derby | Huron Community Cultural Fair | Huron Heartland Wine Fest | Huron

MARCH

Spring Sling Cornhole Tournament | Pierre Winter Donations Rummage Sale | Huron Diabetic Fundraiser Auction | Huron Elks Pancake Feed | Huron Outdoor Show | Huron

APRIL

Zonta Spring Craft Show | Pierre
Fort Pierre Horse Races | Pierre
Heartland Pool & Dart Tournament | Huron
State Women's Bowling Tournament | Huron
YWCA Town & Country Show | Huron
SD Quilt Guild Spring Retreat | Huron
Speedway Car Show | Huron
Elks Spring Fling | Huron
Shrine Circus | Huron
Lions Pancake Days | Huron
Little Britches SD Jr. High Regional Rodeo | Huron

MAY

Ft. Pierre Horse Races State Parks Open House Weekend Elks Convention | Huron Huron Turley Races NBHA Finals Rodeo | Huron Memorial Day Program | Huron

JUNE

Oahe Days Music & Arts Festival Kids Fishing Derby | Mitchell

Local Area Events

JUNE CONTD.

Dakota Discovery Museum's Duck Retrieve | Mitchell Summer Music Festival | Mitchell Imagine Guild Golf Outing | Mitchell SD Regional HS Rodeo | Huron SD PEO State Convention | Huron SD Outdoor Expo | Huron SD Dairy Goat Show | Huron Beadle County Relay for Life | Huron Huron Antique Power Show

JULY

Casey Tibbs Match of Champions | Ft. Pierre Fourth of July Rodeo | Pierre & Fort Pierre Governor's Cup Walleye Tournament | Pierre Shrine Circus | Pierre Twin Cities Wacipi Pow Wow | Pierre Independence Day Celebration | Mitchell & Huron Jamboree of the Fort Pierre Varmint Hunters Summer Swim Meet | Mitchell Mitchell Community Olympics Corn Palace Stampede Rodeo & Parade | Mitchell Mitchell Area Senior Games State VFW Youth 10 & Under Tournament | Mitchell Mitchell Community Days Summer Crazy Days | Mitchell Ravine Lake Triathlon | Huron SD Special Olympics Equestrian | Huron Elks Summer Fest | Huron Rummage & Bake Sale | Huron State 4-H Horse Show | Huron Youth State Softball Tournament | Huron

AUGUST

Bull-a-Rama | Fort Pierre
4-H Achievement Days | Fort Pierre
State 4-H Rodeo Finals | Fort Pierre
DakotaFest | Mitchell
Miller Lite Bull Bash | Mitchell
SD Cowboy Fast Draw State Championship | Mitchell
Corn Palace Festival | Mitchell
Tour de Corn | Mitchell
Huron Prairie Fest

SEPTEMBER

South Dakota Grouse Hunting Opens
Senior Day | Mitchell
Corn Palace Polka Festival | Mitchell
CROP Walk | Mitchell
Holiday Arts Fall Craft Show | Mitchell
SD State Fair | Huron
State Coed Softball Tournament | Huron
SD Quilt Guild Fall Retreat & Quilt Show | Huron
Special Olympics State Softball Tournament | Huron
SD Women's Expo | Huron
Barrel Racing | Huron

OCTOBER

South Dakota Pheasant Hunting Opens
First Ladies Prairie Art Showcase | Pierre
Pro-Hockey Celebrity Hunt | Mitchell
Spirit of Dakota Awards Banquet | Huron
Great Scarecrow & Decorated Pumpkin Festival | Huron
Huron Harvest Fest
Fall Festival | Huron
Barrel Racing | Huron

NOVEMBER

Christmas at the Capitol | Pierre Parade of Lights | Pierre, Huron 12-Hour Blast | Mitchell Holiday Arts Christmas Craft Show | Mitchell Ringneck Festival | Huron Beaujolais Wine Festival | Huron

DECEMBER

Christmas at the Capitol | Pierre Parade of Lights | Pierre Christmas Shopping for Kids | Mitchell Mitchell's Wrap it Up Weekend Mike Miller Classic | Mitchell

Preferred Merchants & Services

DAKOTA MOTOR SPORTS, LLC

ATV's and motorcycles. Sales and service. We consign. Accepting Visa, MasterCard, American Express and Discover.

323 W Hwy. 14 & 34 | Ft. Pierre, SD Phone: (605) 494-BIKE (2453) Toll Free: (877) 409-2453

www.dakotamotorsportsllc.com

FORT RANDALL CASINO-HOTEL

Your get rich getaway. Open 24 hours featuring slots, bingo, blackjack, poker, hotel, gift shop, Lucky's Lounge, live entertainment and more.

Phone: (605) 487-7871 Toll Free: (800) 362-6333 www.fortrandall.com

HAMILTON DRYWALL & PAINTING

Taping. Texturing. Painting. Phone: (605) 350-2763

HURON CULVERT & TANK CO.

Steel culverts, culverts and covers for well pits, oil-gaswater-fertilizer tanks, oil and fertilizer equipment, steel sheets and more.

220 4th St. NW | Huron, SD **Phone: (605) 352-8643**

LARRY'S I-90 SERVICE

AAA repair facility. Your one stop shop for all your automotive needs. Warranties on all repairs. Bonded and insured. Accepting Visa, MasterCard, American Express and Discover.

1510 S Burr St. | Mitchell, SD Phone: (605) 996-1042 Toll Free: (800) 371-1042

www.larrysservice.mechanicnet.com

MAVERICKS, LLC RECREATION EQUIPMENT RENTALS

Mavericks Recreation Equipment Rentals is a family friendly business that wants people to enjoy the outdoors. Open all year 9am - 5pm, 7 days a week. 502 Island Dr. Suite #1 | Ft. Pierre, SD

Phone: (605) 494.1100

1101 E Grand Crossing | Mobridge, SD

Phone: (605) 845-5560 www.mavericksrentals.com

MERRIMAN HEATING & COOLING

Craftsmanship equals quality. That's why your home is our specialty. Your locally owned family York dealer. Sales, service, new construction and more. Serving Ft. Pierre, SD and surrounding areas.

Phone: (605) 223-2516 or (605) 280-3474.

PAUL'S TOWING

Light and medium duty. Local and long distance towing. Lockouts, tire and jumpstart service, wheel lift and under lift capable, 24 hour emergency road service and more

25881 SD Hwy. 37 | Mitchell, SD

Phone: (605) 770-0053 or (605) 996-3134

THUNE TRUE VALUE & HOME APPLIANCE CENTER

Your full line hardware and full servicing appliance dealer. Featuring live kitchen and laundry sets and more. Financing available. Open M-F 8-9, Sat 8-5:30 and Sun 1-5.

1400 N Main St. | Mitchell, SD Phone: (605) 996-7508 www.thunestruevalue.com

WALMART

Save money. Live better.™ Open 24 hours. 2791 Dakota Ave. S | Huron, SD

Phone: (605) 353-0891 www.walmart.com

Pierre Residential Services

Administration	(605)773-7341
Airport	773-7447
Building	773-3072
Cemetery	773-7446
Community Development	773-3069
Electric	773-7341
Engineering	773-3056
Fire	773-7401
Human Resources	
Inspector	
Library	
Mayor	
Parks & Recreation	
Police	773-7413
Solid Waste	
Street	773-7439
Utilities	773-7341
Wastewater	773-7449
Water	773-7448

EMERGENCY DIAL 911

Mitchell Residential Services

Administration	
Airport	995-8433
Building	995-8433
Cemetery	995-8463
Community Development	
Electric	995-8433
Engineering	
Finance	
Fire	995-8445
Human Resources	995-8420
Inspector	995-8433
Library	
Mayor	
Parks & Recreation	
Police	995-8400
Solid Waste	995-8433
Street	
Utilities	995-8420
Wastewater	
Water	

Huron Culvert & Tank Co.

Steel Culverts • Culverts & Covers for Well Pits Oil-Gas-Water-Fertilizer Tanks • Oil & Fertilizer Equipment Steel Sheets • Plates • Rebar

220 4th NW Huron, SD · 605-352-8643

Huron Residential Services

Administration	(605)353-8502
Airport	353-8516
Attorney	352-9398
Building	
Community Development	
Engineering	
Finance	
Fire	353-8520
Inspector	353-8512
Human Resources	
Library	353-8530
Mayor	353-8515
Parks & Recreation	
Police	353-8550
Solid Waste	353-8542
Street	353-8545
Wastewater	353-8504
Water	353-8547

THUNE TRUE VALUE & HOME APPLIANCE CENTER



Featuring







Frigidaire

Your Full Line Hardware & Full Servicing Appliance Dealer Featuring Live Kitchen And Laundry Sets Hours: M-F 8-9 · Sat 8-5:30 · Sun 1-5 Financing Available

www.ThunesTrueValue.com

1400 N Main St. · Mitchell, SD

605-996-7508









History of Pierre, South Dakota

Named in honor of Pierre Chouteau, Jr., a fur trader, Pierre was settled in the late 1870s as pioneers were drawn to its proximity to water. A ferry landing was constructed to connect with nearby Fort Pierre and the area developed quickly. As rail lines were constructed Pierre became a popular stopping place and prosperous trade center. Early residents raised buffalo and farmed crops and by 1900 its population had reached 2,306. The community battled Mitchell, Huron, Sioux Falls, Redfield, and Watertown for the state capital and succeeded in 1904. The building was completed in 1910 and to save money, the construction was inspired by the Montana State Capitol, rather than utilizing an original design. The community is now recognized as a prime area for hunting, fishing and a variety of outdoor recreational opportunities. Today Pierre is home to approximately 14,072 residents.

Did you know: Each holiday season, over 500,000 visitors attend the Capitol Building to celebrate Christmas and view the 100+ decorated Christmas trees.



History of Mitchell, South Dakota

Named in honor of railroad president and banker, Alexander Mitchell, the community was settled in the late 1870s. Streets were platted in 1879 and by 1880 its population had reached 320 as pioneers were attracted to the fertile soil. Mitchell was incorporated the following year and the community developed dramatically. By 1890 its population had reached 2,217 and the area continued to prosper. Early industry was dominated by agriculture as residents raised cattle and farmed crops. Railroad development allowed for growth and in 1904 residents competed with nearby Pierre, Huron, Sioux Falls, Redfield, and Watertown for the state capital and were unsuccessful. The community is now nationally recognized for the Mitchell Corn Palace, the Dakota Discovery Museum and the Mitchell Prehistoric Indian Village, which continues to draw hundreds of thousands of visitors each year. Today Mitchell is home to approximately 14,747 residents.

*Did your know? Mitchell's Corn Palace was originally named "The Corn Belt Explosion" when it was established in 1892.



History of Huron, South Dakota

Huron was first settled in the late 1870s by John Cain and the community was named after the Huron and Wyandot Indians. Streets were platted in 1880 and Huron was incorporated in 1883. Expansion of the railroad allowed for Huron's growth and by 1900 its population had grown to over 2,700. In 1904 residents competed with nearby Pierre, Mitchell, Sioux Falls, Redfield, and Watertown for the state capital and were unsuccessful. The following year Huron was selected as the home of the South Dakota State Fair, which is now one of the largest agricultural fairs in the United States. In 1959 the world's largest pheasant was constructed in Huron where pheasants now outnumber residents 5 to 1. Each year a pheasant is released before the opener to forecast the upcoming hunting season, attracting outdoor enthusiasts nationwide. Today Huron is home to approximately 11,281 residents.

*Did you know? Cheryl Ladd, famous for her role on Charlie's Angels as Farrah Fawcett's replacement and starred in more than 30 television movies, was born in Huron.

Local Area Attractions

CAPITAL CITY QUEEN

800 W Dakota Ave. | Pierre | (605) 224-7361

CARNEGIE RESOURCE CENTER

119 W 3rd St. - P.O. Box 263 | Mitchell | (605) 996-3209

CENTENNIAL CENTER

48 SE 4th St. | Huron | (605) 520-4489

CHRISAMARI ESTATES VINEYARD & WINERY

29141 E Holly Rd. | Pierre | (605) 224-4778

DAKOTA DISCOVERY MUSEUM

1300 McGovern Ave. | Mitchell | (605) 996-2122

DAKOTALAND MUSEUM

100 4th St. | Huron | (605) 352-4626

FINE ARTS THEATRE

939 Ohio Ave. SW | Huron | (605) 353-8515

FORT PIERRE CHOUTEAU

P.O. Box 700 | Fort Pierre | (605) 223-7690

HUMPHREY DRUG STORE

233 Dakota Ave. S | Huron | (605) 352-4064

HURON LUXURY CINEMAS

215 Dakota Ave. S | Huron | (605) 352-6666

JACKPOT GAMBLIN'

511 N Main St. | Mitchell | (605) 996-9366

LEWIS & CLARK FAMILY CENTER

1301 Farm Island Rd. | Pierre | (605) 773-2885

LOGAN LUXURY THEATERS

209 N Lawler St. | Mitchell | (605) 996-5444

MCGOVERN LEGACY MUSEUM

1201 McGovern Ave. | Mitchell | (605) 995-2937

MITCHELL AREA COMMUNITY THEATRE

700 N Main St. | Mitchell | (605) 996-9137

MITCHELL CORN PALACE

604 N Main St. | Mitchell | (605) 995-8430

OAHE SPEEDWAY

P.O. Box 471 | Pierre | (605) 223-9885

PIERRE AQUATIC CENTER

900 E Church St. | Pierre | (605) 224-1683

PREHISTORIC INDIAN VILLAGE MUSEUM &

ARCHEODOME

3200 Indian Village Rd. | Mitchell | (605) 996-5473

PYLE HOUSE MUSEUM

376 Idaho Ave. SE | Huron | (605) 352-2528

SD CULTURAL HERITAGE CENTER

900 Governors Dr. | Pierre | (605) 773-3458

SD DISCOVERY CENTER & AQUARIUM

805 W Sioux | Pierre | (605) 224-8295

SD NATIONAL GUARD MUSEUM

301 E Dakota | Pierre | (605) 224-9991

STARLIGHT DRIVE-IN THEATRE

4601 N Main St. | Mitchell | (605) 996-4511

STATE CAPITOL

500 E Capitol Ave. | Pierre | (605) 773-3765

STATE THEATRES 123

123 W Capitol Ave. | Pierre | (605) 224-5858

THE TRIPLE U BUFALO RANCH

26314 Tatanka Rd. | Fort Pierre | (605) 567-3624

VERENDRYE MUSEUM

P.O. Box 665 | Fort Pierre | (605) 223-7690

Tips on Recycling & Living Greener

- Recycle as much as you can. Even simple everyday things, such as plastic bottles and aluminum cans, can make a huge difference.
- Switch your incandescent light bulbs to compact fluorescent ones. Save money & energy.
- Bring your own reusable shopping bags with you to the supermarket or the mall.
- Donate your unwanted clothing to a local charity.
- Recycle your used ink and toner cartridges. Most office supply stores accept used cartridges.
- Recycling your used batteries prevents poisonous mercury from seeping into our water supplies and soil. Switch to rechargeable ones.
- Switch to unbleached toilet paper, paper towels and coffee filters.

 Avoiding bleached products can help preserve the quality of our water supply and soil.
- Unplug any unused appliances, especially if you're not going to be home. Your cellphone charger uses electricity, even when you're phone isn't charging.
- Bring your own lunch. You'll avoid using non-recycleable styrofoam to-go containers and unnecessary throw-away packaging.
- Start a compost bin in your yard. There are even ones that you can store under your kitchen sink.
- Repurpose old items. Use old cd's as coasters, or empty yogurt containers to organize nuts and bolts.
- Be crafty. Let old items be an inspiration for a craft project.
 Punch holes in tin cans to make candle luminaries or cut "yarn" strips out of plastic shopping bags to knit or crochet into new, reusable bags.
- Have a green-cleaning product party. Invite your friends over to make enough vinegar-based homemade cleaners to share.
- Run your washer/dryer/dishwasher after 5pm. This is when less electricity is being used, especially in larger cities. In air-conditioned summer months this can help prevent black-outs.



Parks & Recreation

PIERRE PARKS DEPARTMENT 900 E Church St. Pierre (605) 773-7445	BARBEQUE	BASEBALL/SOFTBALL FIELD	BASKETBALL COURT	CAMPGROUND	HORSESHOE COURT	LAKE/POND/RIVER	PICNIC SHELTER	PICNIC TABLES		RECREATIONAL TRAILS	REST ROOMS	SKATING RINK	SOCCER/FOOTBALL FIELD	SWIMMING BEACH
BRANDT POND N Central Ave.									X					
COW CREEK PARK Cow Creek Rd.	X			X		X	X	X			X			
DEVINE PARK Erskine St. E					X		X	X	X		X			X
FARM ISLAND Farm Island Rd.	X			X		X	X	X	X	X	X			X
FISCHER'S LILLY PARK Ash Ave.	X			X		X			X		X			
GRIFFIN PARK Missouri Ave. E	X	X		X	X	X	X	X	X	X	X		X	X
HARRISON PARK Pierce Dr.		X							X		X			
HILGER'S GULCH Governors Dr.										X				
HIPPLE PARK Dakota Ave. W								Х						
LABARGE PARK 3rd St. W		Х							X		X			
LAFRAMBOISE ISLAND Poplar Ave.						X	Χ	Х		X	X			
MATEER PARK Broadway Ave.								X						
OAHE DOWNSTREAM Marina Loop	X			Х	X	X	Χ	Χ		X	X			X
OKOBOJO POINT 194th St.	X			X		X	X	X			X			
SPRING CREEK Spring Creek Pl.						Х								
STEAMBOAT PARK Poplar Ave.						Х	Х	Х	X	X	Х			
WEST BEND PARK Westbend Rd.	X			X		X	X	X			X			X



Parks & Recreation

MITCHELL PARKS DEPARTMENT 300 N Main St. Mitchell (605) 995-8450	BARBEQUE	BASEBALL/SOFTBALL FIELD	BASKETBALL COURT	CAMPGROUND	HORSESHOE COURT	LAKE/POND/RIVER	PICNIC SHELTER		PLAYGROUND EQUIPMENT	RECREATIONAL TRAILS	REST ROOMS	SKATING RINK	SOCCER/FOOTBALL FIELD	SWIMMING BEACH
CAMP ARROYA National Guard Rd.	X				X		X	X		X	X			X
FRANK'S BAY W Harmon Dr.						X								X
INDIAN VILLAGE BOAT RAMP Indian Village Rd.	X					X	X	X			X			
KIBBEE PARK 38th Ave.					X	X		X			X			
MITCHELL CAMPGROUND Lakeview Ln.	X			X	X	Х	X	X	X	X	X			Х
MITCHELL DAY CAMP Indian Village Rd.	X		X	X	X	X	X	X	X		X			Х
NORM'S BAY 23rd Ave.						Х								
NORTH KIPPES ACCESS S Harmon Dr.						Χ	X	X						Х
NORTH OLHMAN ACCESS Ohlman St.						Х	X	X						Х
PUBLIC BEACH N Harmon Dr.	X						X	X			Х			Х
SANDY BEACH N Harmon Dr.										X				Х
SPORTSMEN'S BEACH Indian Village Rd.	X					Х	X	X			Х			
WEST END BOAT DOCK W Harmon Dr.						Х		X		X	Х			Х
WEST END BRIDGE Island Ct.	X					X	X	X		X				

Parks & Recreation

HURON PARKS DEPARTMENT 1075 SW 18th St. Huron (605) 353-8533	BARBEQUE	BASEBALL/SOFTBALL FIELD	BASKETBALL COURT	CAMPGROUND	HORSESHOE COURT	LAKE/POND/RIVER	PICNIC SHELTER	PICNIC TABLES	PLAYGROUND EQUIPMENT	RECREATIONAL TRAILS	REST ROOMS	SKATING RINK	SOCCER/FOOTBALL FIELD	SWIMMING BEACH
BERGMAN ARENA 18th St. SW											X	X		
CAMPBELL PARK 7th St. SW									X	X				
CROWN PARK 5th St. NE					X	X	X	X	X		X			
GIBBS PARK Lincoln Ave. SW							X	X						
JAMES RIVER ACCESS Riverside Ave. NE						X								
KUNHART FIELD 5th St. SW		X					X	X			X		X	
MEMORIAL PARK Jersey Ave. NE	X	X		X	X	X	X	X	X	X	X			X
PEPSI FIELDS 9th St. SW							X	X			X		X	
PROSPECT PARK Idahoe Ave. SE	X						X	X	X		X	X		
RAVINE LAKE PARK Easy St.	X		X			X	X	X		X	X			X
RIVERSIDE PARK Riverview Ave. SW						Х	X	Х		X	X			
ROGER KASA COMPLEX 15th St. SW		X					X	Х		X	X		X	
WEST WATER TOWER PARK Wyoming Ave. SW								X	X					
WINTER PARK 7th St. SE									X		X			

Advertisers Appreciate It! Tell Them You Saw Them In The Guide!



Hunting & Fishing License Agents

You can purchase hunting and fishing licenses, cross-country ski passes and snowmobile trail stickers through the Electronic License System.

Online: www.sdgfp.info, Toll-Free: (888) 665-4236
or visit one of the license agents available throughout Pierre, Mitchell & Huron:

PIERRE CHEKKERS

819 E Wells Ave. | Pierre | (605) 224-8894

COWYBOY 5

1619 N Harrison | Pierre | (605) 224-6706

COWBOY 6

620 N Euclid | Pierre | (605) 224-1939

FRESHSTART WELLS

1515 E Wells | Pierre | (605) 224-9764

PIERRE CONTD.

GREY GOOSE STORE

28886 Merry Rd. | Pierre | (605) 945-0794

KMART #9273

1615 N Harrison | Pierre | (605) 224-6118

LYNN'S DAKOTAMART

120 W Sioux | Pierre | (605) 224-8871

RUNNINGS #26

1600 N Harrison | Pierre | (605) 224-1669



Hunting & Fishing License Agents

PIERRE CONTD.

SCATTERGUN LODGE

21185 Scattergun Ridge Rd. | Pierre | (605) 875-3500

SHELL'S KWIK STOP

621 W Sioux Ave. | Pierre | (605) 224-5161

SPRING CREEK RESORT

28229 Spring Creek Place | Pierre | (605) 224-8336

WALMART #1685

1730 N Garfield Ave. | Pierre | (605) 224-8830

MITCHELL

CABELAS

601 Cabela Dr. | Mitchell | (605) 996-0337

COBORNS

1800 N Main | Mitchell | (605) 996-5593

COUNTY FAIR FOODS

1305 West Havens | Mitchell | (605) 996-8393

FREEDOM VALU

512 S Sanborn | Mitchell | (605) 996-9911

JACK'S SINCLAIR

1905 N Main St. | Mitchell | (605) 996-8191

J-MART

1527 W Havens | Mitchell | (605) 995-1130

KMART #4735

1313 S Burr St. | Mitchell | (605) 996-0984

LEADER SPORTING GOODS

424 E Havens | Mitchell | (605) 996-0316

RENDEZVOUS EMPORIUM

115 N Main | Mitchell | (605) 996-6292

MITCHELL CONTD.

WALMART #2990

1101 E Spruce | Mitchell | (605) 995-6840

HURON

CHEKKERS

2075 Dakota Ave. S | Huron | (605) 352-6493

COBORNS

2150 Dakota Ave. S | Huron | (605) 352-6036

CORNER PANTRY NORTH

1555 Dakota Ave. S | Huron | (605) 352-0551

CORNER PANTRY SOUTH

275 Lincoln Ave. SW | Huron | (605) 352-5086

CORNER PANTRY WEST

2369 Old Hwy. 14 | Huron | (605) 352-3877

FREEDOM VALU

1903 Dakota Ave. S | Huron | (605) 352-9642

HOLIDAY LIQUORS

102 Dakota Ave. N | Huron | (605) 352-0831

KMART #9184

1000 18th St. SW | Huron | (605) 352-7110

LEWIS DRUG

1950 Dakota Ave. S | Huron | (605) 352-6495

RUNNINGS #22

3061 Dakota Ave. S | Huron | (605) 352-1448

WALMART #3853

2791 Dakota Ave. S | Huron | (605) 353-0891

South Dakota Hunting Seasons

For general information on firearm safety training call: (888) 646-6367 or (605) 773-3485.

BIG GAME HUNTING

TURKEY*

(Archery) 04/02/11 - 05/22/11 (Prairie) 04/09/11 - 05/22/11 (Pierre, Mitchell & Huron) 04/09/11 - 05/22/11 (Custer State Park) 04/09/11 - 05/22/11 (Fall) 10/01/11 - 01/31/12 (Mentored) 10/01/11 - 01/31/12

ANTELOPE*

(Archery) 08/20/11 - 09/30/11; 10/17/11 - 10/31/11 (Firearm) 10/01/11 - 10/16/11 (Custer State Park) TBA (Landowner) 10/01/11 - 10/16/11 (Mentored Fall) 10/01/11 - 10/16/11

DEER*

(Archery) TBA
(East River) 11/19/11 - 12/04/11
(West River) 11/12/11 - 11/27/11
(Special Buck East River) 11/19/11 - 12/04/11
(Special Buck West River) 11/12/11 - 11/27/11
(Pierre, Mitchell & Huron) 11/01/11 - 11/30/11
(Custer State Park) TBA
(Muzzleloader) TBA
(National Wildlife Refuge Deer) TBA
(Landowner) TBA
(Youth) TBA
(Mentored) TBA

MOUNTAIN LION

(Statewide) 01/01/11 - 03/31/11 (Custer State Park) 01/01/11 - 03/31/11

ELK*

(Archery) TBA (Pierre, Mitchell & Huron) TBA (Custer State Park) TBA (Prairie Firearm) TBA

BIG GAME HUNTING CONTD.

BIGHORN SHEEP*

09/01/11 - 12/31/11

MOUNTAIN GOAT

Closed

SMALL GAME HUNTING

PHEASANT & BOBWHITE QUAIL

10/15/11 - 01/01/12

SHARPTAIL, RUFFED GROUSE/PRAIRIE CHICKEN

09/17/11 - 01/01/12

SAGE GROUSE

09/28/11 - 09/29/11

MOURNING DOVE

09/01/11 - 11/09/11

COMMON SNIPE

09/01/11 - 10/31/11

PARTRIDGE

09/17/11 - 01/01/12

AMERICAN CROW

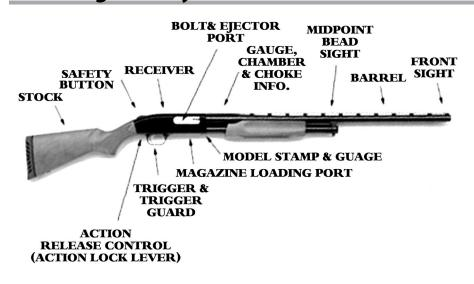
(Spring) 03/01/11 - 04/30/11 (Fall) 09/01/11 - 10/31/11

WATERFOWL*

TBA

*See South Dakota State Hunting Guidelines for specific zone information and dates at www.sdafp.info.

Hunting Safety





All hunters should consider taking an advanced hunter education class to learn the latest hunting techniques along with tips on coming home alive.

Here are five suggestions for a safe and successful hunting experience:

- **1.** Get a detailed map of the area you are hunting, review it before you leave, and carry it with you in the field.
- **2.** Carry a compass and know how to use it. Decide ahead of time the direction to head for if you get lost or disoriented.
- **3.** Weather can change quickly in Minnesota, so hunters should carry a simple survival kit and be prepared for an unexpected overnight stay in the field. The survival kit should contain a rope, a knife, water, waterproof matches, an emergency shelter, and first aid supplies.
- **4.** If you are on the water, make sure to wear a personal flotation device (life preserver).
- 5. Know your hunting partners' physical and emotional limitations, as well as your own, and don't push your partners or yourself beyond those limits.



Boating Safety

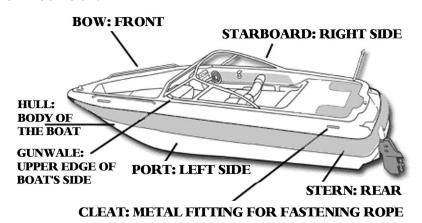
Operating Watercraft

Follow these guidelines to help prevent and prepare for capsizing, swamping, or someone falling overboard.

- Make sure that you and your passengers are wearing life jackets while the boat is moving.
- Attach the ignition safety lanyard to your wrist, clothes, or life jacket.
- Don't allow anyone to sit on the gunwale, bow, seat backs, motor cover, or areas not designed for seating. Also, don't let anyone sit on pedestal seats when craft is not in idle.
- Don't overload your boat. Balance the load of passengers and gear stored on-board.
- Keep your center of gravity low by not allowing people to stand up or move around while craft is in motion.
- In small boats, don't allow anyone to lean beyond the gunwale.
- Turn boat at slow rates of speed.
- Secure the anchor line to the bow, never to the stern.
- Don't risk operating water craft in rough conditions or bad weather.

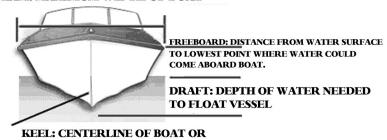
Boating Safety

Know Your Craft



BEAM: MAXIMUM WIDTH OF BOAT

EXTENSION OF HULL (INCREASES STABILITY)



Who May Operate a Motorboat (Other Than a Personal Watercraft)

For engines 25 horsepower or less:

Those under age 12 may operate without restrictions.

For engines over 25 horsepower through 75 horsepower:

Those under age 12 must have someone 21 years of age or older on board within reach of the controls.

For engines over 75 horsepower:

No children under age 12 may operate, even with an adult on board.

Other restrictions apply to boat operators 12 to 17 years old:

Operators from 12 to 17 years of age may operate engines of 25 horsepower or lower with no restrictions.

For engines over 25 horsepower:

Operators 12 to 17 years of age must have:

A watercraft operator's permit, or someone age 21 years or older old on board within reach of the controls.

Boating Safety

Flotation Devices



Offshore Life Jackets - Type 1:

For rough or remote waters where rescue may take awhile. Provide the most buoyancy, excellent for flotation, turns most unconscious persons face up in the water.



Near-Shore Vests - Type 2:

Good for calm waters when quick assistance or rescue is likely. Turns some unconscious wearers face up in the water, but not as efficiently as offshore life jackets.



Flotation Aids - Type 3:

Vests or full-sleeved jackets good for calm waters when quick assistance is likely. Not for rough waters. They will not turn most unconscious persons face up. Used for sports, such as water-skiing. Some inflate in water.



<u>Unwearable / Throwable Devices - Type 4:</u>

Cushions and ring buoys designed to be thrown to someone in trouble. Type 4 is not designed to be worn. Not for rough waters - not for anyone unable to hold on to it.



<u>Special Use - Type 5:</u>

Vests, hybrids/others designed for specific activities, for example windsurfing, kayaking, water-skiing. Some Type 5 devices inflate when entering the water. To be acceptable, Type 5 must be used in compliance with their label instructions.

All watercraft must have at least one Coast Guard Approved Type 1, 2, 3 or 5 flotation device that is the proper size for each person on board or being towed.

All devices must be in good condition and easily accessible.

Children under age 10 must wear a device when on board a boat that is underway unless:

in an enclosed cabin or below deck or on an anchored boat that is being used for swimming or diving or passenger craft with a licensed captain.

Along with the above at least one approved Type 4 must be on board boats 16 ft. or longer (except canoes and kayaks) and immediately available.

A Coast Guard approved Type 5 device may be substituted for any other Coast Guard approved device if it meets the same requirements and is noted on the label.

Anyone riding a jet ski or other Personal Water Craft must wear an approved -non inflating flotation device, as well as anyone being towed by a water craft.



Improving Lakes, Rivers & Streams

- Use phosphorus-free fertilizers to help control algae growth. Phosphorus helps to feed algae. Excessive algae makes swimming and fishing unpleasant, and stresses fish and wildlife.
- Bag your lawn clippings or use them for compost. Grass and leaves also contain phosphorus which promote algae growth. Trimmings that end up in streets end up polluting lakes and streams.
- Utilize rain barrels for gardening to help reduce runoff, as runoff transports pollutants to lakes and streams.
- Pick up after your pets, as their waste causes algae growth and has bacteria.
- Use alternative methods for controlling pests and weeds, or limit your chemical use to the minimum amount required.
- Maintain your lawn by seeding bare patches, aerating and allowing your grass to grow between 2½-3 inches to prevent soil erosion and promote strong roots.
- Swap your lawn for native plants, as native plants have deeper roots which prevent soil erosion.
- Be aware of what you put down drains and toilets. Oils, paints and hazardous chemicals should never be flushed. Hazardous waste should be disposed of in the proper manner.
- Utilize environmentally friendly household products, such as dish washing soap and laundry detergent.
- Conserve water by turning it off when not needed, as it reduces the amount of water that needs to be treated for consumption.
- Utilize porous pavers for walkways and driveways to lower the amount of water runoff.
- For more information on improving lakes, rivers and streams, call the SDGFP at (888) 646-6367.

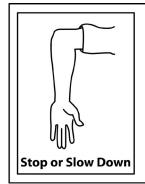
ATV Safety

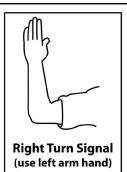
- Read the owner's manual and know your vehicle thoroughly.
- Check your vehicle before you ride.
- Wear protective equipment and clothing.
- Don't lend your vehicle to unskilled riders.
- Supervise young or inexperienced riders.
- Never carry a passenger on vehicles meant for one rider.
- Do not operate under the influence of drugs or alcohol.
- Drive at speeds that are appropriate to trail conditions.
- Stay to the right on trails.
- Stay away from thin ice, open water and wetlands
- Know the weather forecast.
- Make sure headlights and taillights work properly.
- Maintain safe distances between other riders.
- Reduce your speed when riding at night.
- Yield to other motor vehicles and trail users.
- Young or beginning riders are encouraged to take a safety training course.

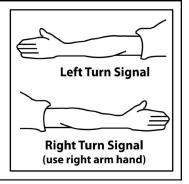


Bicycle Safety

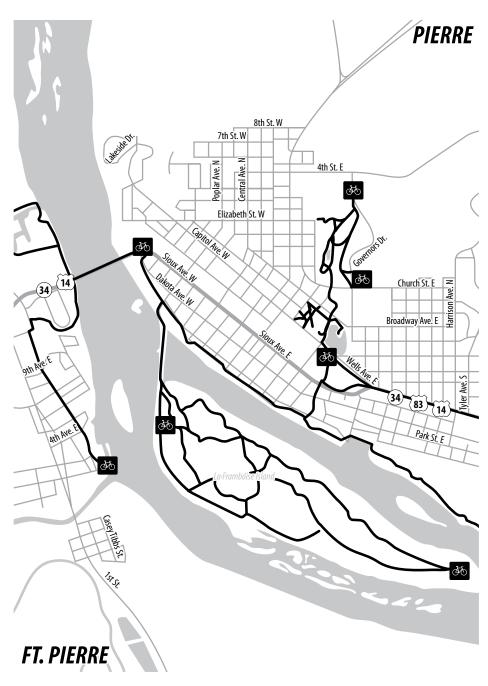
- Always wear a properly fitting bike helmet as most serious injuries are to the head.
- Be sure your handlebars, seat and wheels fit snugly.
- Keep your bike in good shape by checking and oiling your chain, making sure your brakes work properly and maintaining your tire pressure.
- Always ride with both hands on the handlebars except when doing turn signals.
- When leaving a driveway, curb or alleyway always stop and check for traffic in both directions.
- · Cross only at intersections.
- Use the crosswalk to walk your bike across busy intersections and follow the traffic signals.
- Never ride against traffic. Travel in the same direction as the cars.
- Whenever you can, use bike routes and avoid busy streets.
- Don't ride near parked cars as doors can open and cause accidents.
- Obey all traffic signs and traffic lights.
- When biking with friends, ride in a single file.
- Always pass other bikers or pedestrians on the left and say "On your left!" to make your presence known.
- · Always use bicycle hand signals to alert traffic of your changing direction.



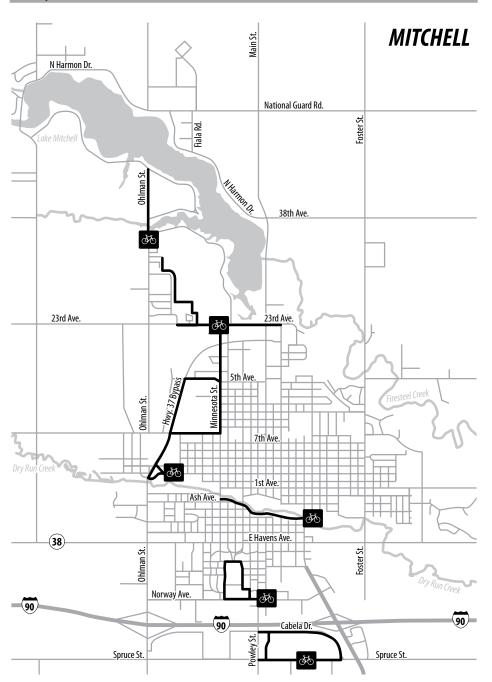




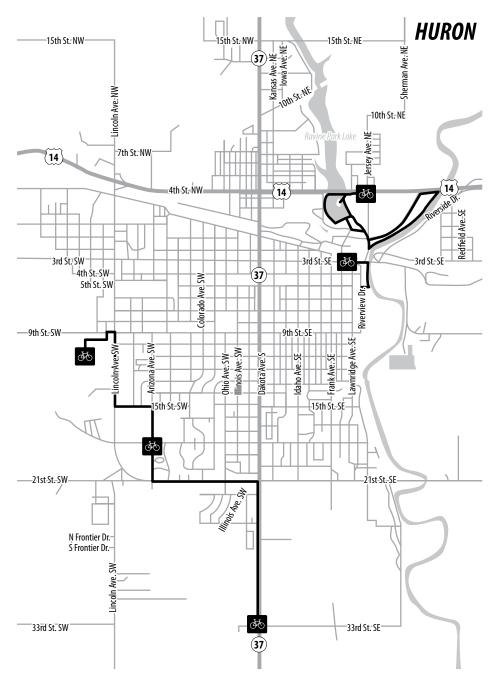
Bicycle Trails



Bicycle Trails



Bicycle Trails



Snowmobile Safety

- Do not consume alcohol or take drugs prior to or during your snowmobile trip. Doing so increases your chances of injury or death.
- Slow down and don't cut to the inside of the trail corners. It's dangerous and illegal.
- If you snowmobile at night, don't override your lights.
- Always use the buddy system. Never ride off alone.
- Drowning is one of the causes of many snowmobile fatalities. Whenever possible, avoid the ice.
- Wear sensible, protective clothing designed for operating a snowmobile.
- Use a full size helmet, goggles, or visor to prevent injuries from twigs, stones, ice chips and other debris.
- Avoid wearing long scarves. They may get caught in moving parts of the snowmobile.
- Know the terrain you are going to ride. If unfamiliar to you, ask someone who has traveled over it before.
- Know the weather forecast, especially the ice and snow conditions.
- Be sure your snowmobile is in top-notch mechanical condition throughout the months of use.
- Familiarize yourself with the snowmobile you are driving. Thoroughly read the manual that accompanies the snowmobile.
- Do not pursue domestic or wild animals. That is not the conduct of a sportsman. Report such violations to the nearest law enforcement officer.

Common Trail Signs

































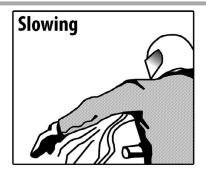






Snowmobile Safety


Communication is an essential part of safe riding. Hand signals are a practical way to communicate between other riders and traffic.


Be sure to give easy to see and clear hand signals when snowmobiling. Hand signals should never be subtle, but always deliberate.








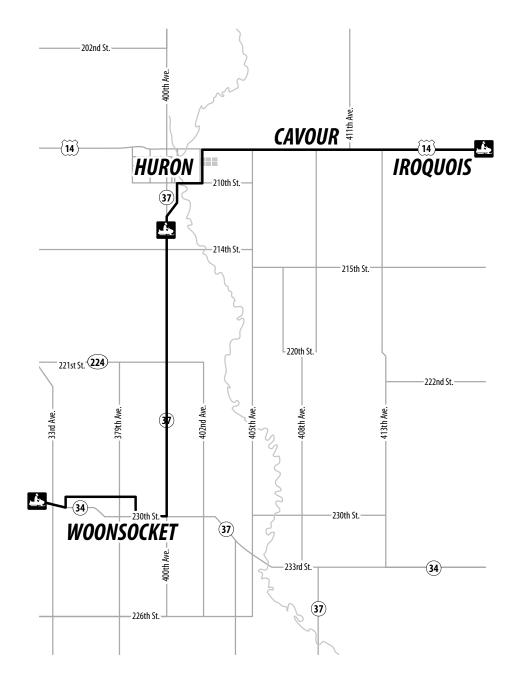








Snowmobile Trails



Home Safety

- Keep the outside of your home well-lit. Motion sensors and timers help deter burglars.
- Dead-bolts and peep-holes should be placed on all outside doors.
- Windows and sliding glass doors should have locks and be in good working order.
- Keep your garage door closed.
- Use an engraver to mark computers, cameras, stereos, TV's, tools, yard equipment, etc.
- Never leave valuables, expensive jewelry, or large amounts of cash at home. If you must, keep a list of your valuables with serial numbers to assist in insurance claims.
- Keep your car locked at all times and store all valuables out of sight.
- Guns should always be stored unloaded and with a gunlock.
- Become part of a neighborhood watch or program that is similar.
- Be suspicious of unusual people or vehicles in your neighborhood. Document the date, time, description and license plate number to give to law enforcement if needed.
- When on vacation, do not advertise your absence. Stop mail and newspaper delivery. Have a trusted friend or neighbor to give the impression you are home by stopping by to take out trash, shovel snow, mow the lawn, etc.



Carbon Monoxide Safety

PREVENTION

- Install carbon monoxide detectors near every bedroom, gas appliance and in your RV, camper or motor home and test them monthly.
- Have flues, chimneys and all fuel-burning appliances inspected by a professional annually.
- Make sure fireplaces, wood stoves, dryers, furnaces and water heaters are properly vented to the outside.
- · Only burn clean and untreated wood.
- Never idle your car or gas powered vehicle in the garage, with or without the garage door open.
- Toxic fumes build up quickly and can easily contaminate your home.
- Never use gas-powered engines like weed trimmers, snow blowers, chain saws, lawnmowers or portable generators in enclosed areas.
- Never use a charcoal grill indoors or in any closed area.
- Never use a gas oven to heat your home.
- Never sleep in a room or area heated with a gas or kerosene space heater that does not have proper ventilation.

SYMPTOMS

- Headaches, severe fatigue, vomiting, nausea, muscle and joint pain, dizziness, tingling, vertigo
- Attention and multi-tasking problems, short-term memory problems, word-finding problems
- Irritability, temper, loss of interest, sleep disturbance, anxiety, lack of motivation
- Eating and swallowing difficulties, vision problems, lack of muscular coordination, speaking difficulty, ringing in the ears
- Seizures, tremors, balancing problems, shortness of breath

Carbon monoxide poisoning is easily confused with flu-like symptoms. Serious longterm health risks or death can result if warning signs are ignored. Carbon monoxide can affect you for days, weeks, months or years. High levels of carbon monoxide can be fatal within minutes.

TREATMENT

- Immediately take the victim out to fresh air.
- If the victim cannot be removed, open every window and door.
- All appliances should be turned off.
- Take the victim to an emergency room as quickly as fast as possible, or call 911.

Emergency Planning

ESCAPE ROUTES

Everyone in your family should know the best ways to exit the house in case of a disaster. Teach your young children how to open sliding doors, windows and other exits. Designate a meeting place where the family can gather after escaping from the house.

FLASHLIGHTS

The whole family needs to know where to find flashlights. Periodically check the batteries.

FULLY CHARGED CELL PHONES

All family members should keep their cell phones charged. Make a habit of charging them, while everyone is asleep. Cell phones can be lifesavers in emergencies.

LIST OF VALUABLES

Keep this document listing your possessions (and if possible, a video of your home interior) in a fireproof safe, or in a safe deposit box at a bank.

COMMUNITY EMERGENCY PLANS

Familiarize yourself with community evacuation plans and neighborhood escape routes. Post a copy of them in a highly visible place in your home.



THUNDERSTORM/TORNADO

- Remove dead branches from trees beforehand to avoid injury or damage.
- After seeing lightning, if you hear thunder in less than 30 seconds, it is recommended that you stay inside for 30 minutes after the thunder has ceased.
- The inside of a car is safer than the outside, as a lightning strike will simply pass through the car as long as you aren't in contact with any metal.
- Unplug all major appliances, as a power surge can cause serious damage.
- Avoid all tall structures and elevated areas as well as large amounts of metal.



FIRES

- Make sure that every level of your house has a smoke detector, and be sure to test them once a month. Have the family plan an emergency exit route.
- Always keep track of any stoves or high-temperature/ high-voltage appliances that are running. Be sure to never leave any cooking unattended.
- Keep lighters and matches away from children.
- If a burn occurs, soak the skin in cool water. If the skin blisters, seek medical assistance.

• Emergency First-Aid Tips •

FIRST AID FOR CPR & HEART ATTACK

CPR

CPR is to be administered when a person is not breathing or has no pulse. Be quick to act by remembering the A,B,C's: Airway, Breathing & Circulation.

Airway:

Place the person on a firm surface, on their back. Kneel next to the person's neck and shoulders. Open the person's airway by tilting back the head and lifting the chin.

Breathing:

With the head tilted and chin lifted, pinch the nostrils shut and cover the person's mouth with yours. Give two slow breaths.

Circulation:

Find the hand position on the center of the breastbone. Place the heel of your hand on that position, with your other hand on top of the first hand. Use your upper body weight to push down. Give two compressions per second. Compress the chest at a rate equal to 100/minute. Perform 30 compressions at this rate. Repeat until an ambulance arrives.

HEART ATTACK

Symptoms of a heart attack may include any of the following:

- Uncomfortable pressure, fullness or squeezing pain in the center of the chest.
- Expanded pain in the upper abdomen.
- Shortness of breath.
- Pain or numbness in either arms, shoulders, neck, jaw or teeth.
- Dizziness or fainting.
- Nausea and sweating.

If you or someone else may be having a heart attack - follow these steps immediately:

- DIAL 911
- Chew and swallow Aspirin (unless you are allergic/not allowed to)
- Take Nitroglycerin (only if prescribed)
- Begin CPR if the person is unconscious

IN AN EMERGENCY, DIAL 911

• Emergency First-Aid Tips •

FIRST AID FOR BURNS & CHOKING

BURNS

For minor 1st and 2nd degree burns smaller than 3" in diameter: Cool the Burn. Run cool water over the burned area for 5 minutes, or until the pain diminishes. Never put ice on a burn!

Bandage the burn with sterile gauze:

It is important to use loosely wrapped gauze. This will avoid pressure and the bandage protects blisters. NEVER put lotions, vaseline, ointments or butter on burn. Do not break any blisters, which can cause infection.

Take Aspirin, Ibuprofen, Naproxen or Acetominophen to relieve pain:

Minor burns usually heal with these basic treatments. Be aware for signs of infection which may include: increased pain, redness, fever, swelling or oozing. If symptoms develop, seek medical help. Avoid tanning the burned area for at least a year. Protect the area with sunscreen outdoors. Avoid giving aspirin to children.

For 3rd degree burns/all major burns - DIAL 911 DO NOT run cold water over large severe burns - this can cause shock. DO NOT remove burnt clothing. Check for signs of breathing/coughing/movement.

If there are no signs of breathing begin CPR.

Elevate burned areas above heart level, if possible.

Cover the burn(s) with cool, sterile, moist bandages, towels or cloth.

CHOKING

Most people clutch at their throats when choking, an obvious symbol for help. However, if a person isn't giving that signal, be alert for these indications. Inability to talk, difficulty breathing or noisy breathing, inability to cough forcefully, skin/lips/nails turning blue, loss of consciousness.

The Red Cross recommends a "five-and-five" method for first aid: First give five blows between the person's shoulders with the heel of your hand. Second, perform the Heimlich maneuver (abdominal thrusts) five times. Alternate between five back blows and five abdominal thrusts until the blockage is dislodged.

IN AN EMERGENCY, DIAL 911

• Emergency First-Aid Tips •

FIRST AID FOR INSECT BITES/ANAPHYLAXIS & POISON SAFETY

INSECT BITES/ANAPHYLAXIS

Anaphylaxis is a severe allergic reaction from insect bites (latex, food and drug allergies can also cause Anaphylaxis). Typical symptoms include hives, the swelling of lips or eyes, swollen throat, drop in blood pressure, light headedness, confusion, nausea or diarrhea. If someone is having an allergic reaction from an insect bite with these symptoms:

CALL 911.

Administer emergency prescription medication. See if the person is carrying special emergency allergy medicine and give it to them according to the directions.

Loosen tight clothing.

Lay the person down. The person should lay down on their back with feet elevated. Turn them on their side if they are vomiting or bleeding from their mouth to prevent them from choking. **If they are not breathing - administer CPR.** Most insect bite reactions are mild and cause no allergic reaction. If stung by a bee, use a straight edged object, like a credit card, to scrape away the stinger. Don't use tweezers - they can pinch more venom out of the stinger. Apply an ice pack to the area and take an over the counter pain reliever.

POISON PREVENTION

Teach your children about poison and how it can look like a food or drink. They should always ask an adult before eating or drinking anything. Have them learn the poison control phone number: 1-800-222-1222 and keep it programmed or posted near all your phones. Here are some prevention tips.

Lock up your poisons and medications. Keep them out of the reach of children, lock them up if possible. Make sure your children understand that medicine is not candy.

Follow directions carefully. Read your labels. Be sure to use and store all poisons and medications properly according to recommendations.

Keep your pets safe from household chemicals, too. Don't allow pets near areas that have just been cleaned with chemicals, such as freshly mopped floors or bleached bathtubs and sinks. Clean up any antifreeze/coolant spills. Pets like the flavor but they can die if they ingest it. Store poisonous foods or plants in areas that your pets cannot access. Call your local emergency veterinary hospital if you believe your pet has been poisoned.

IN AN EMERGENCY, DIAL 911

Safety Tips for Parents & For Kids

PARENTS:

- Teach your kids that an emergency is when you need help from a doctor, a police officer or a firefighter.
- Designate a safe place by your house that a child can go to if they need help right away.
- Have your kids memorize your address and phone numbers. They should also know your full name and where you work.

KIDS:

FIRE SAFETY

- If you or someone else is on fire remember to STOP, DROP and ROLL. Wrap a blanket on the person to help put out the fire.
- If there is a fire, leave the house as fast as you can! Crawl on the floor to avoid smoke and if the door is hot, don't open it find another way out.
- Learn all the fire exits in your house. Assign a safe place outside for everyone to meet in case of a fire emergency.

HOME ALONE

- Never tell anyone that you are home alone.
- If someone calls and ask for your mom and dad, tell them "They cannot come to the phone right now, can you please call back later?"
- Do not answer the door, unless it is someone that you know your parents have okay'd them to come over.

Emergency Numbers For Kids

KEEP A COPY OF THIS LIST NEAR EACH PHONE IN YOUR HOUSE

MY ADDRESS:
MY PHONE NUMBER:
MOM AT WORK:
MOM CELL PHONE:
DAD AT WORK:
DAD CELL PHONE:
NEIGHBOR:
EMERGENCY CONTACT:
POISON CONTROL. 1-800-222-1222

EMERGENCY DIAL 911

CALENDAR

JANUARY										
S	М	T	W	T	F	S				
						1				
2	3	4	5	6	7	8				
9	10	11	12	13	14	15				
16	17	18	19	20	21	22				
23	24	25	26	27	28	29				
30	31									
			44 AV							

	FEBRUARY											
S	M	T	W	T	F	S						
		1	2	3	4	5						
6	7	8	9	10	11	12						
13	14	15	16	17	18	19						
20	21	22	23	24	25	26						
27	28											

	MARCH											
S	М	T	W	T	F	S						
				3								
	7											
	14											
20	21	22	23	24	25	26						
27	28	29	30	31								

APRIL											
S	М	T	W	T	F						
					1	2					
3	4	5	6	7	8	9					
10	11	12	13	14	15	16					
17	18	19	20	21	22	23					
24	25	26	27	28	29	30					


MAY									
S	М	T	W	T	F	S			
1	2	3	4	5	6	7			
8	9	10	11	12	13	14			
15	16	17	18	19	20	21			
22	23	24	25	26	27	28			
29	30	31							



			JULI			
S	M	Τ	W	T	F	S
					1	2
3	4	5	6	7	8	9
10	11	12	13	14	15	16
17	18	19	20	21	22	23
24	25	26	27	28	29	30
31						

	AUGUST								
S	S	M	T	W	T	F	S		
2		1	2	3	4	5	6		
9	7	8	9	10	11	12	13		
6	14	15	16	17	18	19	20		
3	21	22	23	24	25	26	27		
0	28	29	30	31					

		SEP	TEM	BER		
S	M	T	W	T	F	
				1	2	
4	5		7	8	9	
11	12	13	14	15	16	
18	19	20	21	22	23	
25	26	27	28	29	30	
	11 18	4 5 11 12 18 19	\$ M T 4 5 6 11 12 13 18 19 20	S M T W 4 5 6 7 11 12 13 14 18 19 20 21	1 4 5 6 7 8 11 12 13 14 15 18 19 20 21 22	S M T W T F 1 2 4 5 6 7 8 9 11 12 13 14 15 16



NOVEMBER										
S	M	T	W	T	F	S				
		1	2	3	4	5				
6	7	8	9	10	11	12				
13	14	15	16	17	18	19				
20	21	22	23	24	25	26				
27	28	29	30							

MARCH

		DEC	LEME	SEK		
S	M	T	W	T	F	S
				1	2	3
4	5	6	7	8	9	10
11	12	13	14	15	16	17
18	19	20	21	22	23	24
25	26	27	28	29	30	31

CALENDAR

		JA	NUA	ĸĭ			
S	М	T	W	T	F	S	
1	2	3	4	5	6	7	
8	9	10	11	12	13	14	
15	16	17	18	19	20	21	
22	23	24	25	26	27	28	
29	30	31					

FEBRUARY									
S	M	T	W	T	F	S			
			1	2	3	4			
5	6	7	8	9	10	11			
12	13	14	15	16	17	18			
19	20	21	22	23	24	25			
26	27	28	29						

		.,	inic	••			
S	М	T	W	T	F	S	S
				1	2	3	1
4	5	6	7	8	9	10	8
11	12	13	14	15	16	17	15
18	19	20	21	22	23	24	22 29
25	26	27	28	29	30	31	29

APKIL									
S	M	T	W	T	F	S			
1	2	3	4	5	6				
8	9	10	11	12	13	14			
15	16	17	18	19	20	21			
22	23	24	25	26	27	28			
29	30								

MAY								
S	М	T	W	T	F	S		
		1	2	3	4	5		
6	7	8	9	10	11	12		
13	14	15	16	17	18	19		
20	21	22	23	24	25	26		
27	28	29	30	31				

S	M	T	W	T	F	S
					1	2
	4					
10	11	12	13	14	15	16
17	18	19	20	21	22	23
24	25	26	27	28	29	30

OCTOBER

JUNE

	JULY									
S	M	T	W	T	F	S				
1	2	3	4	5	6	7				
8	9	10	11	12	13	14				
15	16	17	18	19	20	21				
22	23	24	25	26	27	28				
29	30	31								

		•••		•		
S	М	T	W	T	F	S
			1	2	3	4
5	6					
12		14				
19	20	21	22	23	24	25
26	27	28	29	30	31	

DECEMBER

AUGUST

SEPTEMBER									
М	T	W	T	F	S				
					1				
3	4	5	6	7	8				
10	11	12	13	14	15				

M	Τ	W	Τ	F	S	S	ı
					1		
3	4	5	6	7	8	7	
10	11	12	13	14	15	14	
17	18	19	20	21	22	21	
24	25	26	27	28	29	28	
							_

S	M	T	W	T	F	S
	1		3			
7	8	9	10	11	12	13
14	8 15 22 29	16	17	18	19	20
21	22	23	24	25	26	27
28	29	30	31			

S	M	T	W	T	F	S
				1	2	3
4	5	6	7	8	9	10
11	12	13	14	15	16	17
18	19	20	21	22	23	24
25	26	27	28	29	30	

NOVEMBER

			DL	LLIVIL	LN		
	S	М	T	W	T	F	S
							1
)	2	3	4	5	6	7	8
7	9	10	11	12	13	14	15
1	16	17	18	19	20	21	22
	23	24	25	26	27	28	29
	30	31					

Paul's 6 Towing

Light & Medium Duty Local & Long Distance Towing Lockouts, Tire & Jump Start Service Wheel Lift & Under Lift Capable

24 HOUR EMERGENCY ROAD SERVICE





605-770-0053 605-996-3134

25881 SD HWY 37



Craftsmanship **Equals Quality**

That's Why Your Home Is Our Specialty!

MERRIMAN HEATING & COOLING

"Your Locally Owned Family York Dealer"

- Sales & Service Service On All Brands New Construction
 - Remodels Replacements Light Construction

605-223-2516

Cell: 280-3474

Ft. Pierre, SD and Surrounding Areas



2791 Dakota Ave S Huron, SD 57350

OPEN 24 HOURS

(605)353-0891

www.walmart.com